
Nancy's Ocean Waves Borders

I have included a colored Mariners Compass block so you can see which fabric colors go where. There is a hand piecing pattern and a foundation piecing pattern for the Mariners Compass. Ignore the size of the circles when the applique patterns are printed and use the sizes listed on the printing charts found here:

http://crookedpathdesigns.com/my-designs/nancys-ocean-waves/


And here:


http://crookedpathdesigns.com/design-wall/ocean-waves-update/





©2015 Erin Klein :: Crooked Path Designs ::

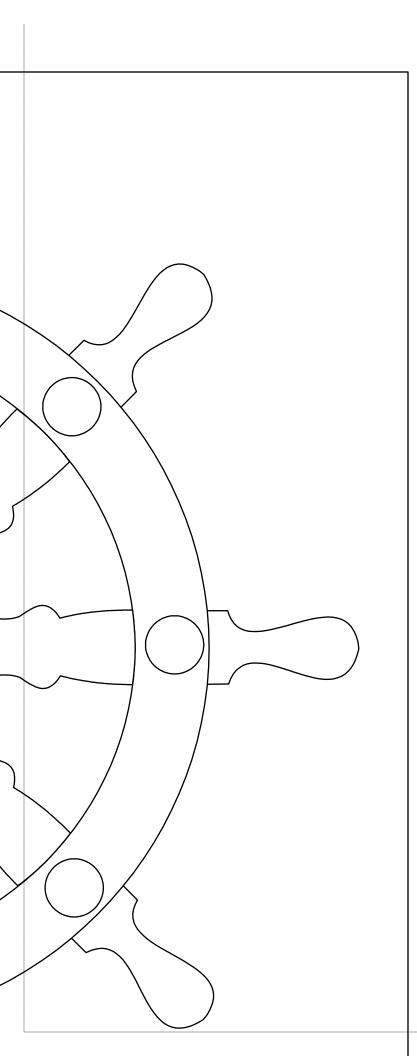
Nancy's Ocean Waves 12 inch Mariners Compass Hand Piecing Template ©2015 Erin Klein














| | 1 |
|--|---|
| | |
| | |
| | |
| | |
| | |
| | |
| | |
| | |
| | |
| | |
| | |
| | |
| | |
| | |
| | |
| | |
| | |
| | |
| | |
| | |
| | |
| | |
| | |
| | |
| | |
| | |
| | |
| | |
| | |

